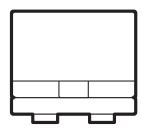
# PerfectClean® Cleaning solution refill






Hear well every day

PerfectClean

# **Switching on -** fill the PerfectClean® with the cleaning solution (as soon as the light indicates it).




Fully remove the refill tab.



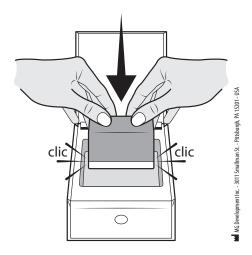


Position the refill, top down, in the PerfectClean® refill housing.





Push the refill gradually and horizontally up to the stops to pierce the caps. Wait for all the liquid to run out.

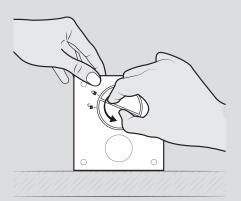


# How to clean the filter - Before using a new refill.



## Remove the filter cap

It is important to place the PerfectClean® on its front side with the start button (safe mode to prevent any fluid flow). Remove the filter cap by pivoting it to the left to the flow position.





# Clean the filter cap

## Option A

For a little dirty filter: clean it with warm water.



#### **Option B**

For a very dirty filter:

clean it with a cleaning tablet (20 minutes in a glass) and then rinse it with warm water.



After cleaning it, replace the filter cap in the

## Special precautions for use

Only use the refill when the PerfectClean® indicates it. Completely fill the refill at each fill.

#### **Emptying** (to travel or transport)

- 1. Place the PerfectClean® on its front face (the side with the start button).
- 2. Remove the filter cap by pivoting it to the left to the of position.
- 3. Put the PerfectClean® flat over a sink to drain the remaining liquid.
- 4. Refit the cap in the position and then turn it to the right to the position.

#### Care advice

It is strongly recommended to clean hearing aids every day.

The refill has a use period of about 60 cycles (except the first refill which allows about 30 cycles, which is the minimum operating volume).

#### **Applicable standard**

The solution's specific formulation is compliant with the requirements of the NF EN 1040 bactericide standard.

#### Safety instructions

- Never use a substitute product or liquid for the product present in the cleaning refill.
- •The manufacturer cannot be held liable for damage caused by incorrect use or handling
- Failure to follow these instructions voids the guarantee.

#### Precautions for use

External use. Do not swallow. Keep out of reach of children.



